



The platform that allows you to participate in the best crypto trading strategies in the world.



lete



What is Trading?

In the stock markets, trading is the speculation on financial instruments with the aim of making a profit.

In the crypto world, which is our case, trading is the speculation made on cryptoactives with the aim of making a profit.

Crypto assets are not considered a financial instrument in most countries of the world, however, their high volatility allows great profits.



History of Trading

Birthothereletype

Exchange of goods



First Electronic Networks

BlackTuesday

e created the MASDAQ

Beginnin g of Times 1867 2004 1896 1914 1930 1969 1971 1976 1982 1987 1998 1999



SEC approved Electronic Trading

Dow Jones New Age

why future feat Weter

Laurch of future stock exchanges

Black Monday

Vanouard Jaunches the safe

History of Cryptocurrencies





History of Cryptocurrencies





Pillars of Trading

Trading is mainly based on:

Market analysis: technical analysis and fundamental analysis

The implementation of a consistent trading strategy

Optimal management of operations: Maximising profitability and controlling risk.





1.0	TYU division			FRT division		
GHT	254	550	254	274	154	415
RDW	650	320	754	273	825	154
TRG	241	450	144	364	954	174
RTG	254	650	874	657	125	274
WEF	784	145	124	752	741	759
HRT	453	784	954	241	741	345





Technical Analysis

The purpose of the technical analysis is to make price forecasts based on the analysis of historical data.

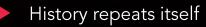
Premises in favour of the reliability of technical analysis (taken from Dow's Theory) are the following:



Prices are driven by trends.



The price discounts everything





How does a price vary?

Upwardly Minimums Growing

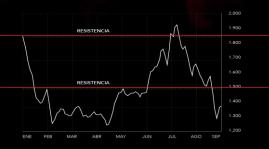
Downwards Maximum Decreasing





Range

Price moves between support and resistance







Technical Analysis

It is based on the study of price

Trend Analysis

Analysis of Supports and Static Resistance

Pattern Analysis and Chartist Figures

Sail patterns

Support with technical indicators

-0.28 113.92 91.7 144 221.49 211.27 166.13 13.06 420.23 24,944.01 139.72 15 37 175.88 158.17 155.21 181.75 10,730.9 179.77 247.49 30 50 68 56 67 79 62 66 3,927.28 177.72 125.91 89.93 69.77 41.65 2,472.26 24.74 32.36 103.95 100.98 103.95 99.99 84.81 109 99.47 5,874.00 129.9 134.69 136.24 131.82 135.98 8,019.79 83.48 56.29 92.37 68.02 107.21 78.21 58.34 197.41 69.72 4.106.49 166 213 12,674.40 187 D 108 7 128 140 158.00 9,401.00 DN DN 4,040.81 JULY AUGUST SEPTEMBERINR 3,097.61 52.5 52.04 ANUARY FEBRUARY MARCH APRIL DN 59.93 63.51 145.97 5749.89 183.97 103.66 92.91 57 113.25 136.65 68.53 413.06 932.77 730.91 519.79 604.88 247.49 301.21 21 181 75 105.1 4 68 179.77 247.49 38.17 15

Fundamental Analysis

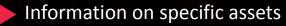
The fundamental analysis focuses on financial and economic theories, as well as political developments, to determine the forces of supply and demand.

It is based on the study of information and the world economic situation:

Economic news



Economic Forecasts



General monetary policy

	E EUR	$\bigstar (\hat{\alpha},\hat{\alpha})$	(Dec)	95	91	
	EUR	***	French CPI (YoY) P	0.0%	0.2%	
	EUR	***	French CPI (MoM) (Dec) p	0.2%	0.2%	
	EUR	\star \star \diamond	French HICP (MoM) (Dec) $\ p$	0.2%	0.2%	
	E EUR	★☆☆	French HICP (YoY) (Dec) $\ p$	0.0%	0.2%	
	EUR	***	Spanish Services PMI (Dec)	48.0	45.0	
	EUR	★合合	Italian Composite PMI (Dec)	43.0		
	EUR	★★☆	Italian Services PMI (Dec)	39.7	45.3	
	EUR	* \$\$ \$\$	French Markit Composite PMI (Dec)	49.5	<mark>4</mark> 9.6	
	EUR	***	French Services PMI (Dec)	49.1	49.2	
	EUR	★合合	German Composite PMI (Dec)	52.0	52.5	5
	EUR	黄黄金	German Services PMI (Dec)	47.0	47.7	4
	🍀 GBP	* ☆ ☆	Car Registration (YoY) (Dec)	-10.9%		-27.4
	🍀 GBP	青台台	Car Registration (MoM) (Dec)	16.6%		-19.3
	EUR	黄黄白	Markit Composite PMI (Dec)	49.1	49.8	45
	EUR	***	Services PMI (Dec)	46.4	47.3	41.
1	🏶 GBP	***	Composite PMI (Dec)	50.4	50.7	49.1
	🏶 GBP	***	Services PMI (Dec)	49.4	49.9	47.6
	EUR	★☆☆	PPI (MoM) (Nov)	0.4%	0.1%	0.4%
1	EUR	★ 合 合	PPI (YoY) (Nov)	-1.9%	-2.2%	-2.0%
1	EUR	★★☆	German 10-Year Bund Auction	-0.520%		-0.570%
	∺ GBP	★ ☆ ☆	10-Year Treasury Gilt Auction	0.332%		0.432%
	📕 USD	黄白白	MBA 30-Year Mortgage Rate	2.86%		2.86%
	📕 USD	★ ☆ ☆	MBA Mortgage Applications (WoW)	1.7%		1.7%
)	USD	★合合	MBA Purchase Index	313.8		313.8
	USD	* \$ \$	Mortgage Market Index	827.2		827.2

French Consumer Confidence





Arbitrage



Trading



Ways of operating in the markets





Differences between Trading and Arbitrage





It is carried out between different exchanges. Profit is made from the difference in price of the same asset on different exchanges. Usually, operations are winning, even by small margins. They support higher trading fees. Dependent on third parties (exchanges)

Has a limited volume of operations



It is done in an exchange.

Profit is made by speculating (buying cheap - selling expensive or vice versa) on the same asset on the same exchange.

Trades can be either winners or losers, although with consistent strategies, the ratio of winning trades to losses is higher and with higher profit margins.

They support lower trading fees.

It is not dependent on multiple third parties, i.e. it is not subject to differences in values in different liquidity providers.

The volume of transactions is virtually unlimited.

EULRUN io

This is CryptoTrading

Main Pillars



Diversification

Proven strategies with crypto asset diversification



Liquidity No minimum stay.



Simplicity and Security

Receive commissions and returns directly into your crypto portfolio. We avoid unnecessary risks.



Peace of mind

Quotation in TokenBull, comparable to the Euro.

Diversification – Expert Traders



Experienced traders with important results

The traders we work with have validated accounts to trade with large capitals through closed agreements with the exchanges

The strategies applied seek a sustainable and balanced performance

Application of proven strategies to different large-capitalization cryptoactives and DEFI's

Traders trade WITHOUT leverage





Deposit Recovery

No minimum stay

Deposits can be withdrawn up to the 25th of each month, from any amount.

It is received before the 10th of the following month.



Yields

They are received by the 10th of the following month, along with the commissions and withdrawal of deposits directly into your wallet.



Compound Interest

By default, the yield generated each month is sent, but the application of compound interest can be requested before the 25th of each month.





21111

Receive your returns and commissions directly into your crypto portfolio.

In this way, the company avoids unnecessary risks, such as phishing theft.





Peace of Mind



We work with **TokenBull** which is a Non Security Token with a price equivalent to the Euro.

Deposits and withdrawals are made at BTC

This guarantees us peace of mind regarding market volatility and links results solely to the trading strategy.

Carlos Nobre

CEO

- He has 26 years of experience in marketing and direct sales networks.
- He created several product and service companies, both in Spain and Portugal.
- Always keeping in mind, the importance of learning and sharing this knowledge to other people, he trained over 1000 entrepreneurs in sales-oriented personal development.
- In the last 15 years he was responsible for the expansion of several companies in which the tools of expansion were the network marketing and the franchise system.
- During that period, he held corporate positions as CEO and Marketing Director, in physical, cryptoactive and trading products companies.



Network Marketing





10% Leadership Bonus



Dynamic Compression

ILLRUN

Compensation Plan



RAGE OF RANKS								
Team Investment	Bronze*	Silver*	Gold*	Ruby*	Emerald*	Diamond **	Double Diamond **	Triple Diamond **
10 Levels	X	10.000 €	50.000€	200.000€	700.000 €	2.000.000€	5.000.000€	10.000.000€
COMMERCIAL BO	NUS							
Levels	Bronce	Silver	Gold	Ruby	Emerald	Diamond	Double Diamond	Triple Diamond
1	6%	6%	6%	6%	6%	6%	6%	6%
2	4%	4%	4%	4%	4%	4%	4%	4%
3		3%	3%	3%	3%	3%	3%	3%
4	a stand and star	3%	3%	3%	3%	3%	3%	3%
5			3%	3%	3%	3%	3%	3%
6			3%	3%	3%	3%	3%	3%
7				2%	2%	2%	2%	2%
8				2%	2%	2%	2%	2%
9					2%	2%	2%	2%
10					2%	2%	2%	2%
11						1%	1%	1%
12							1%	1%
13								1%


* To count the volume to reach a range, only 50% of the total volume can be used on the strongest line, the rest will be counted with the other lines. This applies to the first four ranges.

** For the last three ranks and to opt for the community pool, only a maximum of 75% of each rank may be eligible for the strongest line. The rest should be on the other lines.

To be able to collect commissions at the beginning of the month, it is necessary to make or maintain a minimum deposit of 100 € before the 25th.

Leadership Bonus

10% of company profits





3% Between Double and Triple Diamonds 2%

Only for the Triple Diamond



Performance and Sustainability





Historical results between the 17% per month*



65% of the performance obtained is delivered to the client



20% is distributed to the Distribution Network



15% to the company



Start





Minimum Contribution: 100 € Maximum contribution: 100K €

BULLRUN



4

Earn monthly income





Get monthly commissions

* Initially no KYC is required at registration, but it is mandatory to do so before requesting a deposit withdrawal so it is recommended to write the name exactly as it appears on the ID card or passport, the document number and the correct address.

Communication

zoom

3 Weekly Zooms



Customer Service System

Social Media Diary



Constant Training



Project With a Future

Serious company

Company of the future

Project for the long term

High capacity to adapt to the market





Telegram: bullrun_io_official



YouTube: BullRun.io



Instagram: bullrunio



Facebook: BullRun.io (@bullrunIO)



Twitter: @Bullrun_io



